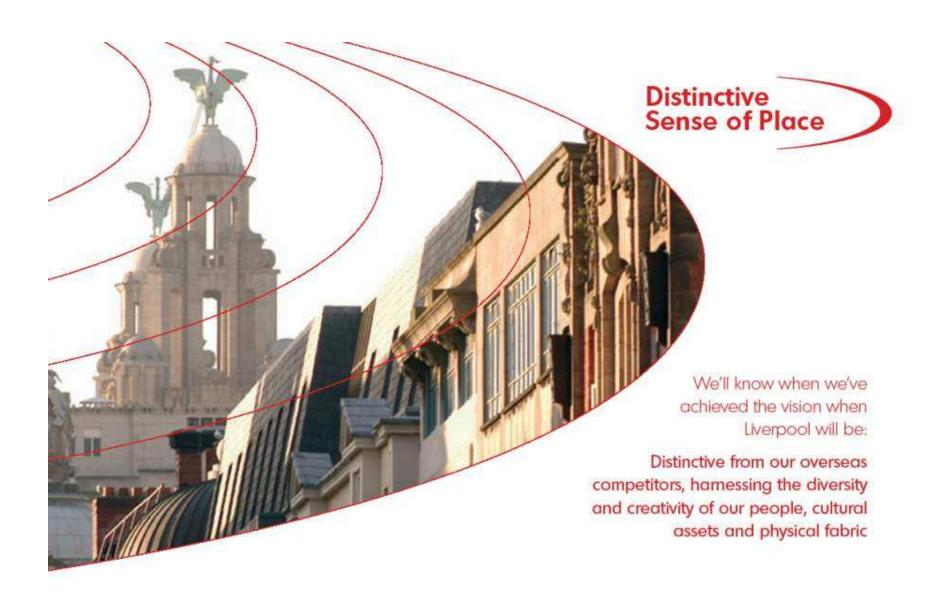


Liverpool

- Liverpool 2024 a thriving international city : sustainable community strategy.
- key aligned plans / strategies Local Development Framework, including a Local Development scheme, which was subject to a UK Sustainability Appraisal (20 national criteria). The specific assessment tool of Liverpool was adapted from the SA
- Local Area Agreement (LAA): a three-year contract between government and local authority, which state how key priorities of local people are delivered within their neighborhoods.
- Set of indicators divided in many parts (contextual, Core output, housing strategy, local output)

- Liverpool 2024 a thriving international city
 - A city vision focused on 5 key drivers for change
 - Competitiveness
 - Connectivity
 - Distinctive Sense of Place
 - Thriving Neighborhoods
 - Health and Wellbeing
 - Contains 12 outcomes, which all relate to improving the lives of every citizen



Local Development Framework (LDF)

 The Core spatial Strategy / a critically important long term document defining the vision and implementation of local physical development

Sustainability Appraisal

- All development plan documents must be subject to the UK Sustainability Appraisal
- a way of assessing the social, environmental and economic effects of the policies and proposals
- a way to help & show how and why policies have been prepared: / More sustainable plans
- Based on 18 to 20 national criteria
- Example of city application: the Liverpool Integrated Appraisal Toolkit (assessment based on the 5 pillars of the city vision)
- Implication of citizens and stakeholders (commission)

Performance indicators

Local Area Agreement (LAA):

- a three-year contract between government and local authority, key priorities for local people are delivered within their neighborhoods
- an easy-to-reference view of which the indicators priority measure the five drivers
- To show the targets and which partner is responsible for reporting performance and delivery
- Each indicator refers to the relevant chapter of the Sustainable Community Strategy, where all aligned partner plans and strategies are also detailed. This shows how the vision will be delivered within each partner organization

Monitoring assessment tools

Sustainable Development Criteria - Grid Assessment

• Goals:

- sustainability assessment of projects or policies
- criteria : "audit point" or impact on several themes
- Balanced approach between all criteria in one axis

Notation :

- Based on main questions (and detailed on supplementary one)
- Positive, negative or neutral impact
- An average score per axis on the basis of the notation

A	8	С	D
1	A Sus	tainable Economy	i e
1 2 2 3 3 4 4 5 5 6 6 7 7 8 8 9 9 100 111 122 133 144 155 166 177 188 189 199 199 199 199 199 199 199 199		- 5%	
3			i
4		red Economic Growth	
5	Audit Point	Impact	Justifications
6	Will the initiative encourage sustainable economic growth and	Positive	
	employment in Liverpool ?		1
	2310723001240012400000000		
	Supplementary Questions	A CONTRACTOR	<u> </u>
9	Will the encourage innovations as well as research and	Negative	
2	development together with knowledge transfer in Liverpool?		-
2	Will the initiative encourage the formation, survival and growth	Positive	
14	of sustainable enterprise schemes in Liverpool?	Pusitive	i
5	or appearable enterprise acresines in civerpoor.	1	
6	Will the initiative make linkages to ensure vacancies are	Positive	
7	Will the initiative improve road safety for all users in Liverpool?	Contine	
8	disadvantages areas?		1
9	Control of the Contro		
0	Daga		D 0
1	Page 1		Page 3
2	Ski	lls and Behaviour	
3	Audit Point	Impact	Justifications
1	Will the initiative bring intermediate or higher level skills into the	Positive	
	current workforce or develop skills required to bring people back into	O FERNINIX-II	
2	the labour market		1
8	Supplementary Questions	727770077	
9	Will the initiative support skills development important to growth	Negative	
0	for key regional sectors ?		
1	Maria Cara Cara Cara Cara Cara Cara Cara	Withhop	
-	Will the initiative promote sustainable living and/or working in	Positive	
4	Liverpool ?		
6			
4			

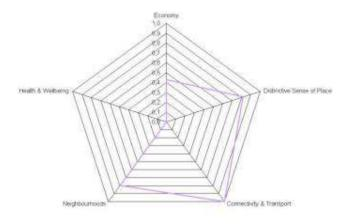
A	В	0	D	E	F	G	H	1.	J	K
(bester)	Periality	Nestral	Mountive	Jint Halesmot	Bon't Kraw	Possible America	Not Vend Arminers	Mattel Armwere		Average Sears
Economy	5	0	2	.0	0.	7	- 0	7	3	0,4
Distinctive Sense of Place	. 9	2	0	- 0	0	.11	0	- 11	9	1
Connectivity & Transport	4	0	0	0	0	- 5	1 1	4	4	1
Neighbourhoods	31	В	0	.0	0	39	0	39	31	0,8
Health & Wellbeing	13	0	0	0	0	13	13	13	0	0,0
										1

Liverpool Assessment tool:

Spider-web for each axis, based on several questioned Criteria

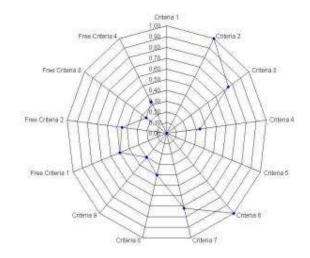
• Aggregation on one level for each axis

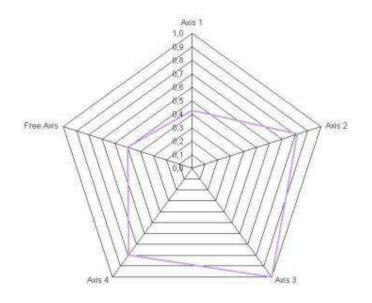




Adaptation and possible modularity

- Possibility to:
 - add new criteria related to objectives
 - change the level of notation
- Possibility to:
 - add new axes
 - change the level of notation





Reorientation of strategy Visual Sustainability Questions or Criteria Assessment Tool STRATEGIE Actions (objectives) **Monitoring Tool** Indicators

Assessment through time